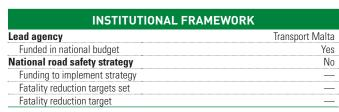
## **MALTA**

Population: 416 515 Income group: High

Gross national income per capita: US\$ 18 620



| SAFER ROADS AND MOBILITY                             |     |  |
|--|-----|--|
| Formal audits required for new road construction     | Yes |  |
| Regular inspections of existing road infrastructure  | Yes |  |
| Policies to promote walking or cycling               | No  |  |
| Policies to encourage investment in public transport | Yes |  |
| Policies to separate road users to protect VRUs      | No  |  |

| SAFER VEHICLES  |              |  |
|---|--------------|--|
| Total registered vehicles (2009)                      | 425 517      |  |
| Cars and 4-wheeled light vehicles                     | <del>-</del> |  |
| Motorized 2- and 3-wheelers                           |              |  |
| Heavy trucks  |              |  |
| Buses   | <del>-</del> |  |
| Other   |              |  |
| Vehicle standards applied                             |              |  |
| UN World forum on harmonization of vehicles standards | Yes          |  |
| New car assessment programme                          | No           |  |
| Vehicle regulations                                   |              |  |
| Front and rear seat-belts required in all new cars    | Yes          |  |
| Front and rear seat-belts required all imported cars  | Yes          |  |

| DATA   |                 |
|--|-----------------|
| Reported road traffic fatalities (2010)        | 15°, 67%M, 33%F |
| Estimated GDP lost due to road traffic crashes |                 |

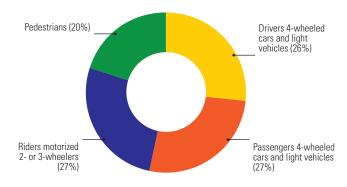
<sup>&</sup>lt;sup>a</sup> Police records. Defined as died within 30 days of crash.

| 3   |  |  |
|-----|--|--|
| - 1 |  |  |
|     |  |  |
|     |  |  |
|     |  |  |

| SAFER ROAD USERS                                | ;  |
|---|--|
| Penalty/demerit point system in place           | Yes  |
| lational speed limits                           | Yes  |
| Local authorities can set lower limits          | No   |
| Maximum limit urban roads                       | 50 km/h  |
| Enforcement                                     | 01234567 (8) 910   |
| lational drink–driving law                      | Yes  |
| BAC limit – general population                  | 0.08 g/d   |
| BAC limit – young or novice drivers             | 0.08 g/d   |
| BAC limit – professional/commercial drivers     | 0.08 g/d   |
| Random breath testing and/or police checkpoints | Yes  |
| Enforcement                                     | 0123405678910  |
| % road traffic deaths involving alcohol         | _  |
| ational motorcycle helmet law                   | Yes  |
| Applies to drivers and passengers               | Yes  |
| Helmet standard mandated                        | Yes  |
| Enforcement                                     | 0123456789 10  |
| Helmet wearing rate                             |  |
| lational seat-belt law                          | Yes  |
| Applies to front and rear seat occupants        | Yes  |
| Enforcement                                     | 01234567 (8) 910   |
| Seat-belt wearing rate                          | 96% Front seats <sup>i</sup><br>8% Rear seats <sup>i</sup> |
| lational child restraint law                    | Yes  |
| Enforcement                                     | 01234567 (8) 910   |
| lational law on mobile phones while driving     | Yes  |
| Law prohibits hand-held mobile phone use        | Yes  |
| Law also applies to hands-free mobile phones    | No   |
| 2003, Health Interview Survey 2002.             |  |

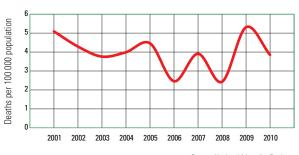
| POST-CRASH CARE                                 |        |  |
|---|--------|--|
| Vital registration system                       | Yes    |  |
| Emergency Room based injury surveillance system | Yes    |  |
| Emergency access telephone number(s)            | 112    |  |
| Seriously injured transported by ambulance      | 50-74% |  |
| Permanently disabled due to road traffic crash  |        |  |
| Emergency medicine training for doctors         | Yes    |  |
| Emergency medicine training for nurses          | Yes    |  |

## **DEATHS BY ROAD USER CATEGORY**



Source: 2010, National Mortality Register.

## TRENDS IN ROAD TRAFFIC DEATHS



Source: National Mortality Register.